

we make tables

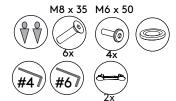


product **Kami** designer Joost van der Vecht

Year 2020

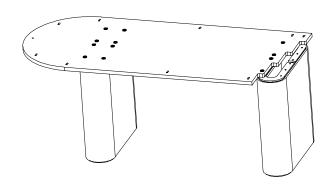
Assembly instructions

Please follow step 1 - 12



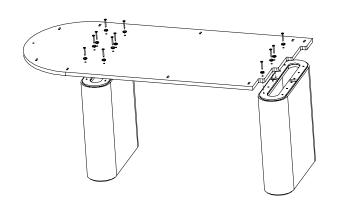
With more than two table-tops, continue at this step.

If you have a table of only two table-tops, skip to step 5

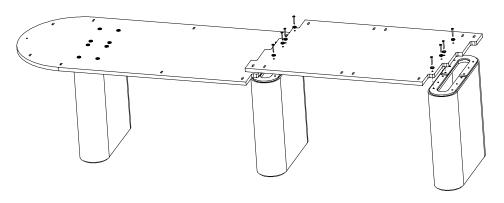






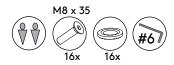




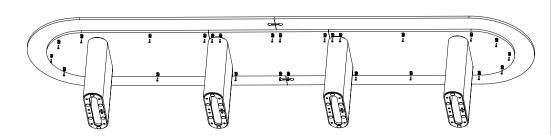


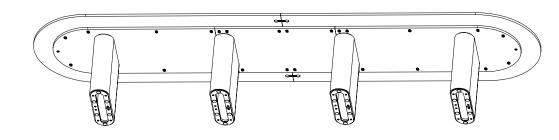
2/4



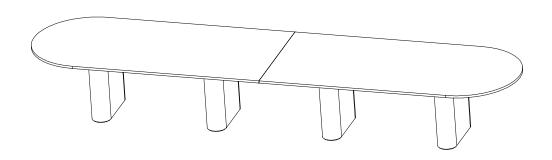
















12



Instructions to correct the evenness of the table-top.
Can be corrected on two sides by means of tightening the sludge.
As a result of thightening this sludge, the table-top will "swell" a little.

